# 1 Mesocosm experiments in ocean alkalinity enhancement

2 research

# 3

- 4 Ulf Riebesell<sup>1</sup>, Daniela Basso<sup>2</sup>, Sonja Geilert<sup>3</sup>, Andrew W. Dale<sup>1</sup>, Matthias Kreuzburg<sup>4</sup>
- 5

- 7 <sup>2</sup>Department of Earth and Environmental Sciences, University of Milano-Bicocca, Milan, Italy,
- 8 <sup>3</sup>Geosciences, Utrecht University, Utrecht, The Netherlands
- 9 <sup>4</sup>Department of Biology, University of Antwerp, Antwerp, Belgium
- 10 Correspondence to: Ulf Riebesell (uriebesell@geomar.de)
- 11 Abstract. An essential prerequisite for the implementation of ocean alkalinity enhancement (OAE) applications
- 12 is their environmental safety. Only if it can be ensured that ecosystem health and ecosystem services are not at
- 13 risk will the implementation of OAE move forward. Public opinion on OAEs will depend first and foremost on
- 14 reliable evidence that no harm will be done to marine ecosystems and licensing authorities will demand
- 15 measurable criteria against which environmental sustainability can be determined. In this context mesocosm
- 16 experiments represent a highly valuable tool in determining the safe operating space of OAE applications. By
- 17 combining biological complexity with controllability and replication they provide an ideal OAE test bed and a
- 18 critical stepping stone towards field applications. Mesocosm approaches can also be helpful in testing the efficacy,
- 19 efficiency and permanence of OAE applications. This chapter outlines strengths and weaknesses of mesocosm
- 20 approaches, illustrates mesocosm facilities and suitable experimental designs presently employed in OAE
- 21 research, describes critical steps in mesocosm operation, and discusses possible approaches for alkalinity
- 22 manipulation and monitoring. Building on a general treatise on each of these aspects, the chapter describes pelagic
- 23 and benthic mesocosm approaches separately, given their inherent differences. The chapter concludes with
- 24 recommendations for best practices in OAE-related mesocosm research.
- 25

#### 26 Preface

- The authors would like to emphasize that this chapter does not intend to cover all aspects of mesocosm
  experimentation in its full breadth, but rather tries to address aspects specific to research on ocean alkalinity
  enhancement (OAE) or aspects we consider important to reiterate here. For a more comprehensive presentation
  of recommendations and guidelines on mesocosm experiments the reader is referred to Chapter 6 of the *Guide for Best Practices on Ocean Acidification Research and Data Reporting* (Riebesell et al. 2010) and references therein
  as well as Stewart et al. (2013).
- 33
- Although the general approach to mesocosm experiments is straightforward and basically involves enclosing a
   body of water with or without sediment in order to monitor responses of the enclosed communities and related

<sup>6 &</sup>lt;sup>1</sup>GEOMAR Helmholtz Centre for Ocean Research Kiel, Kiel, Germany

36 processes to the manipulated perturbation over an extended period of time, the specifics of conducting such 37 experiments can vary considerably. These include factors such as the materials, design and location of the 38 enclosures, e.g. fixed structures on land or flexible wall enclosures in situ, as well as the procedures for mesocosm 39 filling, operation, mixing and sampling. While the dimensions of the experimental enclosures can range from less 40 than 1 m<sup>3</sup> to >1000 m<sup>3</sup> depending on the requirements of the experiment, we here adopt the classification set out 41 by the SCOR Working Group 85 in 1991: Microcosms (less than 1 m<sup>3</sup>), mesocosms (between 1 and 1000 m<sup>3</sup>) and 42 macrocosms (more than 1000 m3). We note that benthic experimental enclosures can have different size 43 categories.

# 44 1 Placing mesocosms in the context of OAE research

45 Mesocosm experiments provide an essential bridge between the tightly controlled but poorly realistic laboratory 46 culture experiments and the complexity of natural systems. This is particularly important for possible OAE 47 implementations, in order to achieve a sound understanding of the entire process of the proposed OAE strategies, 48 from the dissolution kinetics and effectiveness of the alkalinisation technique, to the potential environmental 49 impacts, risks and co-benefits. This knowledge is crucial prior to any form of OAE application to safeguard the 50 protection of marine ecosystems functioning, biodiversity and related ecosystem services. Moreover, should OAE 51 prove to be a viable approach for marine carbon dioxide removal (mCDR), it will also be crucial to achieve social 52 acceptance for potential OAE implementations. Also in this context mesocosm experiments can serve as a useful 53 tool for proof of concept, the results of which can play an important role in the public discourse about the risks 54 and benefits of mCDR implementation.

55 Functional redundancy and species richness in ecosystems allow for some degree of resistance to withstand 56 disturbances and resilience to recover once a disturbance has ended or dissipated. To determine the actual 57 ecological impacts of OAE it is essential, therefore, to test suggested applications at the community/ecosystem 58 level. Doing this in field trials, however, poses serious difficulties, given the hydrographic complexity of most 59 marine systems, with lateral advection (currents, tides), vertical flow (convection, up- and downwelling) and 60 wave-driven mixing. Determining dose-response relationships for environmental impacts is extremely 61 challenging under such conditions. Mesocosm experiments, on the other hand, enable the combination of 62 biological complexity needed for testing resistance and resilience of communities/ecosystems in their natural 63 setting and seasonal succession (in a single experiment where succession occurs on short time scales, e.g. a 64 phytoplankton bloom, or multiple experiments in different seasons using the exact same experimental set-up) with 65 a reasonable degree of control and replication and hence the statistical power to reach reliable conclusions. At the 66 same time, they allow testing the chemical kinetics of mineral dissolution and secondary carbonate precipitation, 67 thereby providing vital information on the efficacy of the suggested OAE applications in a natural setting under a 68 range of environmental conditions (salinity, temperature, carbonate chemistry, inorganic nutrient concentrations, 69 dissolved and particulate organic carbon concentrations etc). Testing them in mesocosm enclosures has the 70 additional benefit of minimizing public concern and regulatory requirements when compared to field trials.

71 Environmental impacts of OAE will be scale- and context-dependent in terms of the physical (e.g. timescales of

- $72 \qquad \mbox{mixing and CO}_2 \ \mbox{equilibration, point source vs. diluted release), chemical (e.g. amount/type of alkaline substance, and the substance) \ \mbox{mixing and CO}_2 \ \mbox{equilibration, point source vs. diluted release), chemical (e.g. amount/type of alkaline substance) \ \mbox{mixing and CO}_2 \ \mbox{equilibration, point source vs. diluted release), chemical (e.g. amount/type of alkaline substance) \ \mbox{mixing and CO}_2 \ \mbox{equilibration, point source vs. diluted release), chemical (e.g. amount/type of alkaline substance) \ \mbox{mixing and CO}_2 \ \mbox{equilibration, point source vs. diluted release), chemical (e.g. amount/type of alkaline substance) \ \mbox{mixing and CO}_2 \ \mbox$
- 73 impurities), and biological characteristics (e.g. seasonal succession and related ecosystem vulnerability).

74 Biological impacts are determined by exposure time and dose, ranging from acute shock responses on transient

75 and local scales at point sources to chronic effects associated with possible transitions of ecosystem structure and

76 performance at the regional and long-term scale. Key research questions which can be addressed adequately

77 through mesocosm experiments are:

- 78 What is the safe operating space for OAE applications with respect to possible impacts on marine
   79 ecosystems functioning, biodiversity, and ecosystem services?
- How could OAE be implemented to reduce the risk of inadvertent negative environmental effects, and
   maximize co-benefits?
- Which biological indicators can serve as early warning signals or proxies for OAE environmental
   impacts?
- 84 How do different OAE approaches perform in terms of efficiency (e.g. mineral dissolution, CO<sub>2</sub> uptake)
   85 and permanency (e.g. secondary precipitation)?
- 86 Which application sites are most appropriate for which OAE approach?

# 87 2 Strengths and weaknesses of mesocosm experimentation

88 Mesocosm experiments offer a salient advantage over laboratory-based investigations, as they allow a realistic 89 replication of natural communities. Multiple trophic levels can be confined under natural environmental 90 conditions over a long period of time in a self-sustaining manner. Thereby, the same community can be sampled 91 repeatedly over time. Furthermore, these experiments permit straightforward validation in the context of field 92 research. Mesocosms, in essence, are closer to representing natural ecosystems characterized by carefully defined 93 dimensions and monitored conditions and processes. To ensure realistic ecological boundary conditions, 94 mesocosm experiments should be exposed to meteorological conditions resembling those of the target 95 environment. Notably, the logistical flexibility of mesocosms affords researchers the opportunity to conduct 96 investigations beyond the geographical confines of the environment under investigation. Consequently, 97 mesocosms provide an invaluable avenue for the controlled study of specific environments and the impact of 98 controlled manipulations therein. Given the diverse range of natural processes encountered in mesocosm 99 experiments, external influences may be challenging to control, necessitating a robust monitoring strategy to 100 achieve statistical power by either treatment replication or treatment gradients. Moreover, mesocosm experiments 101 provide extensive multidisciplinary datasets that allow for a high degree of scientific integration and 102 interdisciplinary collaboration. These datasets are valuable for parameterisation and assessment of marine 103 ecosystems and biogeochemical models.

104 While mesocosm experiments can be considered the preferred tool for the assessment of environmental impacts 105 of OAE applications, they have several weaknesses that need to be considered when interpreting the data and 106 extrapolating the results to the real world. These weaknesses include unnatural mixing and turbulence (in pelagic 107 mesocosm), unnatural flow of bottom water across the sediment (in benthic mesocosms), wall effects and the 108 growth of periphyton and other organisms on the mesocosm walls, spatial heterogeneity in the enclosed sediments 109 and the related difficulties in obtaining representative samples. The larger and more expensive the enclosures become, the more difficult it becomes to have a sufficient number of replicates in a replicated design or treatments 110 111 in a gradient design. The fact that even the largest mesocosms enclose truncated communities, i.e. exclude higher 112 trophic levels and highly migratory organisms make it difficult to adequately represent the responses of organisms

- 113 with longer life cycles and the associated impacts on the food web. Another drawback of mesocosm experiments
- 114 is their limited duration, due to the gradual diversion from their natural counterparts, e.g. due to community shifts,
- 115 nutrient depletion, and the consequent progressive loss of biological realism. The increasing variability between
- 116 mesocosms in this process makes it increasingly difficult to identify treatment effects with statistical significance.

#### 117 3 Experimental design

118 The primary purpose of a mesocosm experiment is to obtain "near-natural" conditions, that is to say, keeping the 119 abiotic and biotic factors as close to the environment as possible in order to maximize the realism of the tested 120 conditions. In general, time scale is related to mesocosm volume: the shorter the time needed for a controlled 121 experiment, the smaller the enclosure size. Careful consideration should be given to the experimental design to 122 adequately address the specific research questions, account for ecosystem- and site-specific characteristics as well 123 as seasonal variability. The choice of the experimental configuration includes the three key dimensions of time, 124 space and biological complexity, along with the required level of replication. Preference should be given to mimic 125 the natural seasonal succession rather than provoking out-of-season events, e.g. triggering phytoplankton blooms 126 through nutrient addition.

127 Considering the often limited number of experimental units, a critical consideration concerns the level of 128 replication (Kreyling et al. 2018). The choice is between two basic approaches: (1) replicated (n≥3) treatments, 129 with limited treatment levels (e.g. Riebesell et al., 2006); (2) a gradient approach with a larger number of non-130 replicated treatment levels (e.g. Taucher et al., 2017). The statistical power of the two options, using ANOVA 131 statistics for the replicated design and regression statistics for the gradient design, is similar for the small number 132 of experimental units typically available in mesocosm studies (Havenhand et al., 2010). If large within-treatment 133 variation is expected, e.g. due to strong environmental variability or spatial heterogeneity, the replicated approach 134 is recommended. In fact, strong within-treatment variability can easily mask subtle treatment effects. An important 135 advantage of the gradient approach, on the other hand, is that it enables the identification of non-linearities, 136 thresholds and tipping points in biological responses to OAE applications, relevant information for model 137 parameterizations in terms of community functional responses. Knowledge about thresholds and possible tipping 138 points is crucial also in the context of regulatory considerations for OAE implementation.

#### 140 Pelagic mesocosms

139

141 When aiming to investigate OAE applications in the free water column, pelagic mesocosms are the research tool 142 of choice. Among the various proposed strategies, ocean liming in the wake of ships would consist of sparging 143 high-alkalinity fluids or mineral particles within the surface layer in offshore settings. In this scenario, any 144 chemical perturbation is expected to affect in the first instance the pelagic domain and the planktic component of 145 the marine ecosystem. Also OAE applications at fixed locations with a discharge of alkalinity-enriched water into 146 coastal waters, e.g. desalination plants or sewage treatment plants, are best simulated in pelagic mesocosms. A 147 suitable simulation of OAE approaches in which the alkalising mineral is released in particulate form should 148 ideally have the dissolution rate of the particles known in advance. If the rate is fast enough to ensure complete 149 dissolution in the water column, pelagic mesocosms are well suited. In cases where the dissolution rate is slow 150 compared to the particle sinking rate and particles sink to the seabed before dissolving, the experimental design151 may require a benthic component.

152 A missing component in all closed-system mesocosm experiments is the dilution through mixing with non-153 perturbed waters. Switching to an open system, where the enclosed water is partially replaced by non-alkalised 154 water, places much greater demands on monitoring and complicates the interpretation of the observed responses, 155 to the extent that it may be impossible to establish a reliable dose-response relationship. This experimental artifact 156 is exacerbated when repeated additions of alkalinity are applied. Incorporating naturally occurring dilution in the 157 experimental design can be done by applying the OAE treatment to only part of the enclosed water column and 158 allowing for gradual mixing with the untreated water. The time until mixing can be controlled by stratifying the 159 water column through a salinity gradient (adding fresh water into the upper layer or brine into the bottom layer, 160 whereby the salinity change should be at a low enough level not to cause a biological response, e.g. a few tens of 161 a salinity unit) or via a temperature stratification. Break-off of the stratification can be gradual or abrupt through 162 active mixing. Parallel sampling of the OAE treated and untreated water bodies can provide insights about the 163 compensating effect of dilution.

164 There is a wide range of enclosure volumes and structures used in pelagic mesocosm experimentation. Among 165 the various available solutions, the most obvious difference is the placement of the mesocosm: 1) stable, 166 permanent structures on land, or 2) floating bags in the water. All materials that come into contact with the 167 enclosed water/sediment must be chemically inert, i.e. they must not leach or actively absorb any substances. 168 Some technical details of the mesocosm design can markedly affect some abiotic factors, such as thermal 169 characteristics, light conditions or mixing intensity of the enclosed water column. Most pelagic mesocosm 170 enclosures are made of transparent material supported by a mini-mal rigid framework, with the intent to keep light 171 conditions as in nature. Most materials, however, change the spectrum of the transmitted light, for example are 172 not transparent for UV-light. As enclosure depth is often lower than the mixed layer depth of the natural 173 environment, natural light conditions are not well represented in mesocosms, with light intensities averaged over 174 the mesocosm depth often higher than those averaged over the mixed layer depth.

175 Benthic mesocosms

176 Benthic mesocosm experiments offer the unique chance to study OAE-mineral addition to the seafloor in a 177 controlled set-up. In comparison to experiments in laboratory settings, often small in scale with respect to mineral 178 weathering, benthic mesocosms are more likely to mimic natural seafloor conditions and allow the coupling of 179 biogeochemical processes at larger spatial and temporal scales. Key research questions on seabed alkalinisation 180 to be addressed in benthic mesocosm experiments include: 1) What are alkaline mineral dissolution rates under 181 mesocosm conditions? 2) Do secondary minerals form that may compromise the net CO<sub>2</sub> sequestration efficiency 182 of this method? 3) How are microbial communities and macrofauna affected by mineral dissolution? 4) Is there a 183 release and accumulation of heavy metals related to addition of silicate-based minerals and how does their toxicity 184 affect the community/ecosystem?

185

186 Continuous water flow system: In this set-up, a continuous flow of ambient seawater, preferably bottom water,187 over the sediment (Fig. 2), likely best resembles natural seafloor conditions. It is recommended to remove larger

debris that could obstruct the water supply using a sediment trap (Fig. 2), whilst allowing small particulate matter to enter the mesocosms. The supply of particulate matter is essential to sustain natural microbial metabolism in the sediments and to provide food for filter-feeding macrofauna that colonize the sediment surface within a short period of weeks to months (Fig. 2). A relatively high flow rate is required (between 5000 to 10000 L d<sup>-1</sup>) to keep the seawater well oxygenated and guarantee the survival of fauna and for maintaining the natural microbial communities as closely as possible to in situ conditions. With this set-up, the bottom water should be monitored to trace seasonal changes in physical and chemical properties of the incoming seawater.

195 Water circulation approach: The benthic mesocosm set-up with a seawater circulation approach consists of two 196 tanks stacked on top of each other, with the upper tank housing the benthic ecosystem with sediments and 197 organisms and the lower tank is functioning as a seawater reservoir from which water is pumped into the upper 198 tank (Fig. 3). Thus, a constant flow of water is generated through the water in- and outflow and the height of the 199 water column in the upper tank can be controlled by the vertical positioning of the outflow. The tanks for the 190 benthic mesocosms have a volume of approximately 1 m<sup>2</sup> and are situated outdoors and exposed to natural 191 temperature fluctuations.

202 Based on the water circulation approach, the closed system allows for the detection and accumulation of 203 weathering products and to focus on a specific process or reaction, such as the dissolution kinetics of silicate 204 minerals in the case of the University of Antwerp study (Fig. 3). After a defined timespan (flux session) the total 205 amount of water is replaced and accumulation of weathering products starts again from initial values. In terms of 206 this experiment design, ≥3 replicates of benthic mesocosms are crucial to ensure that results are statistically 207 significant and can be generalized to the broader ecosystem being studied (e.g. Wadden Sea).

208The total experiment duration as well as the sampling strategy is defined by the research questions and longer209experiments may be necessary to capture seasonal or long-term trends in the system. The use of natural sediment210and the inclusion of a dominant bioturbating organism (e.g. *Arenicola marina*) in benthic mesocosm experiments211is a crucial step toward making the experimental setup more representative of real-world conditions. However,212it's important to emphasize that the choice of sediment type and benthic organisms should be aligned with the213specific research objectives and questions being addressed.

214

In OAE studies involving benthic mesocosms, various types of sediments can be considered, ranging from finegrained sediments to rocky substrates. The selection of sediment type should be guided by factors such as the local environmental conditions, the availability of sediment types that reflect the targeted ecosystem, and the specific geochemical interactions being investigated. For studies related to carbonate dissolution and alkalinity enhancement as given above, fine-grained or sandy sediments are most suitable, given their potential to facilitate mineral dissolution and subsequent alkalinity release.

221

Similarly, the choice of benthic organisms should be tailored to the research objectives. While many benthic organisms can be tested in mesocosms, it's important to consider the life history, behavior, and ecological role of the selected species (Bach et al. 2019; Flipkens et al. 2023). For instance, if the experiment spans a year and aims to study the recruitment and life cycle of benthic organisms that have a pelagic phase, careful planning is required.

226 Monitoring larval settlement, growth, and interactions with the sediment during their benthic phase becomes227 integral to such investigations.

# 228

As an illustrative example, consider an OAE study targeting the enhancement of carbonate precipitation through
 the addition of alkalinity. In a coastal setting, sandy sediments rich in carbonate minerals might be chosen, given
 their potential for mineral dissolution and subsequent bicarbonate formation. Benthic organisms like filter-feeding

232 mollusks and burrowing polychaetes could be tested to assess their responses to altered alkalinity levels.

#### 233

253

Finally, the water circulation approach should be carefully designed to ensure consistency in water flow rates and initial seawater chemistry. Sedimentation in the water reservoir tank has to be prevented to avoid secondary

236 sediment surfaces and a continuous monitoring system (salinity, temperature) is recommended to estimate

 $\label{eq:237} evaporation rates. In addition, regular sampling of environmental conditions (humidity, pCO_2) as well as carbonate and the sampling of environmental conditions (humidity, pCO_2) as well as carbonate and the sampling of environmental conditions (humidity, pCO_2) as well as carbonate and the sampling of environmental conditions (humidity, pCO_2) as well as carbonate and the sampling of environmental conditions (humidity, pCO_2) as well as carbonate and the sampling of environmental conditions (humidity, pCO_2) as well as carbonate and the sampling of environmental conditions (humidity, pCO_2) as well as carbonate and the sampling of environmental conditions (humidity, pCO_2) as well as carbonate and the sampling of environmental conditions (humidity, pCO_2) as well as carbonate and the sampling of environmental conditions (humidity, pCO_2) as well as carbonate and the sampling of environmental conditions (humidity, pCO_2) as well as carbonate and the sampling of environmental conditions (humidity, pCO_2) as well as carbonate and the sampling of environmental conditions (humidity, pCO_2) as well as carbonate and the sampling of environmental conditions (humidity, pCO_2) as well as carbonate and the sampling of environmental conditions (humidity, pCO_2) as well as carbonate and the sampling of environmental conditions (humidity, pCO_2) as well as carbonate and the sampling of environmental conditions (humidity, pCO_2) as well as carbonate and the sampling of environmental conditions (humidity, pCO_2) as well as carbonate and the sampling of environmental conditions (humidity, pCO_2) as well as carbonate and the sampling of environmental conditions (humidity, pCO_2) as well as carbonate and the sampling of environmental conditions (humidity, pCO_2) as well as carbonate and the sampling of environmental conditions (humidity, pCO_2) as well as carbonate and the sampling of environmental conditions (humidity, pCO_2) as well as carbonate and the sampling of environmental conditions (humidity, pCO_2) as$ 

238 system parameters and nutrients, can ensure that the experiment proceeds as planned and that the results are 239 reliable.

## 240 4 Mesocosm operation: filling, sampling, wall cleaning

241 Filling of the mesocosms is a delicate process that, if not done with care, can jeopardize the entire experiment. A 242 key aspect is to ensure identical starting conditions, both for the abiotic and biotic conditions in all mesocosms. 243 Between mesocosm differences in baseline conditions can cause divergence of the enclosed communities and 244 severely hamper the detection of treatment effects. As the filling often represents a major perturbation itself, some 245 time of equilibration may be needed before applying the treatment manipulation and starting the actual 246 experiment. The time for equilibration may differ for pelagic and benthic habitats as well between different 247 ecosystems and seasons. Adequate monitoring during this pre-manipulation phase can determine when a new 248 steady state is reached and confirm whether all mesocosms have similar starting conditions. Key parameters for 249 which equal starting conditions among mesocosms need to be ensured include temperature, salinity, inorganic 250 nutrient concentrations, the carbonate chemistry (pH, pCO2, DIC TA), dissolved and particulate organic matter 251 concentrations, community composition and diversity, and standing stocks of the dominant taxonomic groups 252 across trophic levels.

Another critical aspect of mesocosm operation is taking representative samples. The enclosed water bodies and sediments typically show spatial heterogeneity (vertical gradients in the water column and sediments, patchiness in the distribution of larger organisms). The spatial variability of the target variables of the enclosed system should be determined prior to deciding on the best sampling strategy. Sampling bias related to vertical gradients, e.g. water column nutrient concentration and phytoplankton biomass, can be overcome by taking depth-integrated water samples (Fig. 4). Some species may even perform diurnal vertical migration, which also should be accounted for in the sampling strategy.

261 Mesocosm enclosures are always associated with additional surfaces, the mesocosm walls, that are not present in 262 the natural environment. The smaller the mesocosms, the larger the additional surface area relative to the enclosed 263 volume. Free surfaces are generally subject to rapid biofilm formation, followed by colonization of larger 264 organisms. The associated microbial community can significantly influence water column processes, which is of 265 particular concern in pelagic mesocosms. To minimize such wall effects, cleaning of the mesocosm walls can be 266 useful. Specific to OAE mesocosm experimentation is that under conditions where the water column is highly 267 oversaturated with respect to calcium carbonate, mesocosm walls can provide free surfaces for secondary 268 precipitation of carbonates. Under these circumstances, wall cleaning can scrape off these carbonates, creating 269 additional precipitation nuclei in the water column. If wall cleaning is continued under these circumstances, 270 possible effects caused by this, e.g. enhancement of secondary precipitation in the water column and increased ballasting of particulate matter, should be seen as artifacts and interpreted as such. If wall cleaning is discontinued 271 272 and the biofilm on the walls grows to a significant biomass compared to the suspended biomass, this may limit 273 the duration of the experiment. The decision for or against wall cleaning must be made on a case-by-case basis 274 and depends, among other things, on the severity of wall growth, the duration of the experiment and the specific 275 research questions to be investigated.

# 276 Pelagic mesocosms

277 Different techniques have been employed for filling pelagic mesocosms, including (1) direct pumping from the 278 sea in cases where mesocosms are placed in situ or close to natural waters, (2) collection in tanks when source 279 waters need to be transported over some distance and subsequent pumping from the tanks into the mesocosm, (3) 280 lowering a flexible bag like a curtain over an undisturbed water column. In all cases care should be taken to fill 281 the mesocosms with identical source waters. Considering that water masses may change over the filling procedure, 282 this can best be achieved by filling the mesocosms in parallel through a distributor system (Fig. 4). Likewise, if 283 several tanks are needed to obtain the required source water volume, the water of each tank should be distributed 284 evenly into all mesocosm units. The source water should be representative for the targeted ecosystem. This 285 concerns the depth at which the source water is collected and, when diurnally vertically migrating organisms are 286 present, the time of day. When pumping is applied some damage to fragile organisms, e.g. gelatinous zooplankton, 287 is unavoidable. It is therefore recommended to use pumps that ensure a smooth flow of pumped water, e.g. 288 peristaltic pumps (Fig. 4). To prevent large and rare organisms from entering and being unevenly distributed in 289 the mesocosms, some screening can be applied at the intake of the pumping hose.

290 As mentioned above a typical artifact of mesocosm enclosures is the reduced level or absence of turbulence. In 291 mesocosms with solid wall structures it may be useful to apply some form of mixing of the water column, 292 considering that turbulence (including its absence) is known to strongly affect the plankton community 293 composition and succession. In floating enclosures with flexible walls some turbulence is induced by surface wave 294 action, below surface water movement and variability in water currents, but the vorticity of the enclosed water is 295 still always much reduced compared to that of the natural environment. Somewhat related to the mixing regime 296 is another potential artifact in mesocosms where settling particulate matter is continuously resuspended from the 297 bottom. Resuspension of degrading organic matter, which under natural conditions would sink out of the upper 298 mixed layer, exaggerates the heterotrophic processes in the system. Collecting and removing the sedimented 299 matter in cone-shaped sediment traps which form the bottom of the mesocosms can avoid this problem (Fig. 4).

300 Benthic mesocosms

301 A particular challenge in benthic mesocosm experiments concerns the filling with sediment from the seafloor. 302 Depending on the size of the tanks and the sediment height, it may be necessary to transfer several hundreds of 303 kilograms of sediment from the seafloor to the tanks. Near intact sediments (undisturbed vertical stratification) 304 may be collected relatively easily in sub-tidal areas. At sea, undisturbed sediments may be retrieved using a box 305 corer or similar device, although this may be a tedious exercise involving multiple deployments of the coring 306 equipment. Large amounts of sediment can be gathered relatively easily and quickly using a sediment grab, but 307 disturbance of the sediment matrix is inevitable, and longer equilibration times for the sediment geochemistry to 308 stabilize will be required before experiments can be started. In any case, benthic communities within mesocosms 309 may be altered from those in natural ecosystems and a sound understanding of the equilibration period is crucial 310 to allow for changes in benthic communities and the establishment of a new steady state within the benthic 311 mesocosm. This equilibration period should be determined based on the specific conditions of the mesocosm 312 experiment, including the number of replicates, environmental parameters, and the selected organisms. Adequate 313 monitoring and sampling during the equilibration period are essential to ensure that the experimental conditions 314 have stabilized and the ecosystem has reached a new steady state which in turn increases material and labour 315 requirements. Robust control units are crucial in benthic mesocosm experiments and should ideally consist of the 316 same number of replicates as the treatment group to ensure that any observed changes are due to the experimental 317 treatments rather than natural variability. Sampling and monitoring should be in the same manner as the treatment 318 group.

# 319 5 Alkalinity manipulation and monitoring

320 Different minerals, waste materials and electrochemical products have been suggested as feedstock for ocean 321 alkalinity enhancement (for a comprehensive introduction to potential source materials see Eisaman et al. 2023). 322 Most source materials do not come as pure alkalinity, but contain other substances, such as silicate, calcium, 323 magnesium and various trace metals (e.g. iron, nickel, cobalt, chromium). OAE can be achieved by addition in 324 dissolved form, which requires dissolution of the feedstock before its release into the sea, or in particulate form, 325 after grinding of the feedstock, with the grain size being one important factor determining the dissolution rate. 326 OAE can further be conducted in a CO2-equilibrated mode, which involves some form of active injection of CO2 327 into the alkalinity-enriched source water prior to its release, or in a non-equilibrated mode, which relies on air-sea 328 gas exchange to provide the additional CO2 that the alkalinized seawater can absorb. In case of the latter it is 329 important to keep in mind that the time scales for CO2 equilibration are on the order of months and can only occur 330 as long as the alkalinized seawater is in contact with the atmosphere. (see Schulz et al., 2023 for further details) 331

332 Taken together, this results in a wide range of possible application scenarios, not all of which can be tested with 333 the same scrutiny in mesocosm experiments due to the high financial and personnel costs involved. Hence, it is 334 important to focus on those OAE application scenarios which are most likely to be implemented. As the field of 335 OAE R&D is developing rapidly and dynamically, there will likely be changes in what is considered the most 336 suitable OAE application approaches, in terms of cost, efficiency, environmental safety, friendliness in terms of 337 monitoring, verification and reporting (MRV), technological readiness, as well as the regulatory requirements for 338 their implementation. Mesocosm research in this field should maintain sufficient flexibility to respond to those 339 changes and aim for testing 'real-world' scenarios of OAE applications. On the other hand, because the results

obtained from mesocosm studies will likely be context-specific (depending on e.g. ecosystem type, time of year,
 latitudinal location, hydrographic setting and depend on the mesocosm set-up and operation itself, it takes multiple
 such studies for a given OAE approach to reach robust conclusions about its environmental safety. To facilitate
 inter-comparison between results it would be favorable to use standardized mesocosms and follow common
 protocols for mesocosm experimentation.

345

346 From an experimental perspective, there is a trade-off between testing pure alkalinity enhancement and feedstocks 347 which involve the release of other biologically active components. While the latter is more in line with real-world 348 applications, it complicates the interpretation of the observed responses due to confounding factors and limits the 349 extrapolation of the findings, considering that the stoichiometric composition differs between feedstocks. As the 350 field is currently still at an early stage and considering that the number of mesocosm studies will likely be small 351 due to their high costs, it seems beneficial to first establish a basic understanding of alkalinity effects in isolation, 352 before turning to more feedstock-specific testing. This being said, we note that the above-mentioned confounding 353 effects may actually be the intended research question or that the focus may be on a specific feedstock likely to 354 be utilized widely. In general, we recommend designing mesocosm experiments with a more generic approach 355 first and address feedstock-specific in smaller scale laboratory-based experiments.

#### 356

#### 357 Pelagic mesocosms

358 Alkalinity manipulations in pelagic mesocosms are fairly straightforward when done in dissolved form. 359 Dissolving the alkaline feedstock in freshwater or deionized water prevents secondary carbonate precipitation 360 during preparation of the concentrated solution (we note that the use of freshwater for feedstock dissolution may 361 not be practical for large-scale implementation of OAE). To avoid confounding effects of the freshwater addition 362 on the mesocosm community, the volume should be kept to a minimum. Using source materials with a high 363 solubility in water, such as NaHCO<sub>3</sub>, Na<sub>2</sub>CO<sub>3</sub>, Ca(OH)<sub>2</sub> or NaOH enables highly concentrated alkaline source 364 water (Hartmann et al., 2023). To simulate CO2-equilibrated alkalinisation NaHCO3 and Na2CO3 can be combined 365 in appropriate proportions (Subhas et al., 2022), for non-equilibrated alkalinisation carbonate-free source 366 materials such as NaOH and Ca(OH)2 can be used (Moras et al., 2021). To avoid prolonged pH peaks and 367 secondary precipitation during the injection procedure it needs to be assured that the concentrated solution is 368 mixed in rapidly. One way to achieve a uniform alkalinity enhancement across the water column is to move a 369 distribution device with multiple outlets up and down the mesocosms at a constant speed (Fig. 5). Flocculent 370 precipitates that form directly at the injection site are usually not stable and disappear quickly when further diluted 371 through mixing. Care should be taken to ensure that the added alkalinity is evenly distributed throughout the 372 enclosed water column.

373

Alkalinity enhancement in particulate form is far less practical. If the particles sink faster than they dissolve, they accumulate on the mesocosm floor or sink directly into the trap in mesocosms with a sediment trap at the bottom. Accumulation and subsequent dissolution at the bottom might lead to highly concentrated alkalinity enrichment, enhancing the risk of secondary precipitation and of strong negative impacts in bottom waters. Alkaline particles sinking into the sediment trap would be lost from the mesocosm enclosure during the next trap sampling. In both cases it would be considered an experimental artifact. It is therefore recommended to use minerals with high

dissolution rates (e.g. NaOH, CaO, Ca(OH)<sub>2, Mg(OH)2</sub>) and small grain sizes to ensure dissolution before the mineral
 particles reach the bottom of the mesocosms (see Eisaman et al. 2023 for a detailed description of technical aspects
 of OAE).

383

384 Monitoring of seawater carbonate chemistry in the water column should adhere to the guidelines provided in 385 Schulz et al., 2023. High levels of non-equilibrated alkalinisation can lead to secondary precipitation, triggering 386 a process termed "runaway precipitation" (Moras et al., 2022; Hartmann et al., 2023), whereby carbonate 387 formation can consume more alkalinity than initially added. It seems that the initiation of this process can occur 388 both in the water column and on the mesocosm walls. As the carbonate crystals grow in size, their sinking velocity 389 increases. When incorporated in organic matter aggregates they serve as ballast, thereby increasing the vertical 390 flux of organic matter. In addition, carbonate crystals could affect mobility and feeding of plankton organisms, 391 with possible adverse effects on food web interactions and trophic transfer. Secondary precipitation also increases 392 seawater turbidity, affecting light attenuation and possibly primary production. Collecting this sinking particulate 393 matter in sediment traps at the bottom of the mesocosms enables the quantification and identification of the 394 precipitates and provides information about the chemical reactions leading to their formation. In mesocosms 395 without integrated sediment traps, simple traps can easily be set up on the bottom and sampled through a tube that 396 reaches the surface.

397

#### **398** Benthic mesocosms

399 Alkalinity enhancement in the benthic mesocosm approach is achieved by mineral addition, which dissolves in 400 the surface sediment over time. In general, the addition of sedimentary OAE source materials (e.g. siliciclastic 401 minerals, carbonates; Eisaman et al., 2023) modifies the grain size distribution of the sediment and thus affects 402 the porosity, permeability, and water flow through the sediment. The changing sediment structure can impact 403 living conditions for organisms, as well as the distribution and abundance of organisms living in the sediment and 404 their behavior and ecology. With respect to mineral addition, the grain size selection is important, as a trade-off 405 between grain size and production costs is required (e.g. Hartmann et al., 2013). Previous studies have investigated 406 the relationship between CO2-sequestration efficiency and grain sizes and there is a general assumption that small 407 grain sizes reveal higher dissolution rates and CO2 sequestration rates due to larger reactive surface areas, whereas 408 more grinding energy is required generating a higher CO<sub>2</sub> footprint and lower CO<sub>2</sub>-sequestration efficiencies 409 (Köhler et al., 2010; Renforth and Henderson, 2017; Foteinis et al., 2023). Clearly, the CO<sub>2</sub> emissions during 410 production and transport must be significantly lower than the potential CO<sub>2</sub> sequestration of benthic mineral 411 dissolution (see Eisaman et al., 2023). The selection of appropriate grain sizes for the addition of alkaline minerals 412 is a critical consideration for experimental studies, particularly in the context of the target environment's 413 geological setting. From an environmental perspective, it is recommended to choose comparable grain sizes that 414 are stable under in-situ hydrodynamic conditions. For highly dynamic ecosystems such as the Wadden Sea, 415 estuaries and wave-dominated coastal areas, a range of grain sizes from fine to coarse sand (0.075 to 2 mm) may 416 be appropriate for experimental approaches. However, in low-dynamic systems such as lagoons, enclosed bays, 417 or shelf regions, grain sizes from silt to very fine sand (<0.075 mm) can be considered for investigation. This 418 approach would also help to ensure that the sedimentary structure and settings for organisms in the mesocosms 419 are representative of the natural conditions of the target environment.

420 It may be practical to interrupt the water circulation system during mineral deployment in order to allow 421 sedimentation of the suspended matter. To achieve a uniform alkalinity enhancement in the benthic mesocosms, 422 minerals should be evenly distributed. To induce a measurable effect on alkalinity changes in the envisioned 423 experimental time, grain sizes smaller than 1 mm are desirable (Strefler et al., 2018). The addition to the marine 424 environment could best be achieved through a mixture of natural seawater, marine sediments, and OAE source 425 materials. This may ensure a more uniform distribution and reduce the purity of industrially produced OAE source 426 materials, which are poor in nutrients and microbial organisms. Thus, this approach is also recommended for the 427 addition of silicates to benthic mesocosms. By using a mixture, the potential effects of silicate addition can be 428 more accurately evaluated because the experimental conditions are more similar to those in the natural 429 environment

430 For calcium carbonate, it may be reasonable to use the annual flux of POC to the seafloor as an upper estimate of 431 the required mineral to be added. The underlying assumption here is that the added mineral can completely 432 neutralize the natural CO<sub>2</sub> produced from organic matter degradation. However, this assumes that mineral 433 dissolution efficiency is close to 100 %, which may not be the case if it is mixed below the undersaturated layers. 434 Adding minerals in large excess risks clogging the surface layer and creating a physical barrier against effective 435 benthic-pelagic coupling of solute fluxes. Finding the optimal mineral dosage to achieve a balance between 436 dissolution efficiency and dissolution rate would likely be specific to the local environmental characteristics and 437 require testing at each potential mineral addition site. For silicate minerals (e.g. olivine), the upper limit of mineral 438 addition per square meter will also depend on the trace metal concentrations (Flipkens et al., 2021). Based on the 439 variation in Ni content of marine sediments (prior to the addition of olivine), this implies that the allowable range 440 for the addition of olivine is between 0.059 and 1.4 kg per square meter of seafloor without posing a risk to benthic 441 biota. This threshold is based on Environmental Quality Standards (EQS), which are derived from metal toxicity 442 data using methods such as species sensitivity distributions (SSDs). They provide threshold metal concentrations 443 in seawater or sediment that are considered protective for the aquatic environment and are used by industries, 444 governments, and environmental agencies to guide regulations. So far, these guidelines are only appropriate to 445 specific regions and environments and may need to be re-evaluated for a broader use in OAE applications.

446 Monitoring of mineral dissolution will be determined by the experimental design. A major drawback of a high 447 through-flow is that rapid dilution and flushing of geochemical tracers emitted from the sediment compromises 448 the analytical detection of dissolving alkaline minerals in the overlying water and the reliable assessment of the 449 effectiveness of the method (see also section 4.4.3). In this case, alternative ways of mineral dissolution detection 450 may be required. For instance, alkalinity enhancement may be detectable in pore fluids, which can be extracted 451 using filters (e.g., rhizones) inserted horizontally through holes pre-drilled vertically in the tank (Fig. 6). However, 452 the vertical sampling resolution may be too coarse to detect mineral dissolution close to the sediment surface. 453 Microelectrodes for O<sub>2</sub>, pH and H<sub>2</sub>S are arguably a better alternative to detect changes in surface geochemistry in 454 the uppermost centimeters after mineral addition. An advantage of the high dilution factors is the potential 455 suppression of secondary mineral formation such as phyllosilicates and/or carbonates, that could reduce the net 456 CO2-sequestration efficiency of OAE (Fuhr et al., 2022, Moras et al., 2022, Hartmann et al., 2023). Secondary 457 mineral formation is a common process in marine seafloor sediments, potentially impacting global carbon and element cycles on a global scale, the controlling factors are not unambiguously identified to date (e.g. Rahman et
al., 2017; Torres et al., 2020; Geilert et al., 2023).

460 The deployment of benthic incubation chambers within the mesocosms themselves is a non-invasive method for 461 detecting alkalinity release following mineral addition (Fig. 6). These benthic chambers enclose a certain area of 462 the surface sediment and allow the accumulation of alkalinity and other components of interest over time, from 463 which benthic fluxes can be determined. Mineral dissolution rates can be estimated by comparison with control 464 mesocosms where no minerals were artificially added. Fluid sampling can be achieved by hand via suction using 465 connected tubing and syringes. Care is needed to prevent hypoxia or anoxia inside the chambers due to respiration 466 by benthic biota, which may be observable by a blackening of the sediment surface due to precipitation of iron 467 sulfide minerals. Low oxygen levels will result in an interruption to the normal respiration rates of animals causing 468 them to resurface. This may alter natural sediment mixing rates as well as mineral saturation states via changes in 469 biogeochemical turnover rates and pathways in the sediment. Together, these undesired artifacts may be reflected 470 in unrealistic fluxes of alkalinity and other solutes from the sediment. Completely interrupting the water flow to the whole benthic mesocosm in order to detect changes in bottom water alkalinity will only serve to magnify these 471 472 side effects. 473 Recommendations 474 General

#### 475 - Use inert materials for mesocosm hardware (e.g. plastics, stainless steel) 476 - Select the mesocosm size and experimental duration according to the enclosed community and processes 477 studied 478 - Choose the experimental design to maximize the statistical power and report it 479 Maximize similarity in starting conditions between mesocosms during enclosure filling -480 Monitor starting conditions before applying experimental treatment -481 Allow for the natural (e.g. seasonal) succession and avoid out-of-season events 482 - Avoid confounding factors and perturbations other than the intended treatments 483 - Adapt the sampling frequency to the dynamics of the processes studied 484 - Determine spatial heterogeneity and take account of it in the sampling strategy 485 Apply depth-integrated sampling in case of vertical gradients (pelagic mesocosms) \_ 486 Minimize wall growth, e.g. by regularly cleaning the walls 487 488 OAE-specific

489	-	Test real-world OAE scenarios, focusing on those most likely to be implemented
490	-	Keep some flexibility to respond to changes in the OAE R&D field
491	-	Monitor carbonate chemistry with at least two carbonate system parameters and watch out for
492		secondary precipitation
493	-	Maximize transferability of results by testing generic OAE approaches
494	-	Take note of the context-specificity of the observed ecosystem responses
495	-	Provide detailed information of the feedstock composition utilized for experimental manipulations

496 - Closely monitor signs of potential barriers to OAE implementation, e.g. long-term restructuring of
 497 community composition and functioning, decline in ecosystem productivity, proliferation of harmful
 498 species, disruption of trophic transfer, changes in elemental cycling

- 499
- 500

# 501 Competing interests

502 None of the authors has any competing interests.

# 503 Author Contributions

504 UR scoped and edited the contents of the manuscript. UR drafted the general text, with contributions from all co-authors. UR drafted the sections specific to pelagic mesocosms, with contributions from DB. SG, AD, and MK drafted the sections grapific to benthic mesocosms. All authors contributed to revising the menuscript.

506 MK drafted the sections specific to benthic mesocosms. All authors contributed to revising the manuscript.

507

# 508 Acknowledgements

This is a contribution to the "Guide for Best Practices on Ocean Alkalinity Enhancement Research". We thankour funders the ClimateWorks Foundation and the Prince Albert II of Monaco Foundation. Thanks are also due

- 511 to the Villefranche Oceanographic Laboratory for supporting the lead authors' meeting in January 2023. UR
- 512 acknowledges funding from the European Union's Horizon 2020 Research and Innovation Program under grant

513 869357 (project OceanNETs: Ocean-based Negative Emission Technologies analysing the feasibility, risks, and

- 514 co-benefits of ocean-based negative emission technologies for stabilizing the climate). DB acknowledges funding
- 515 from the Prince Albert II of Monaco Foundation for the OACIS project "Ocean alkalinity enhancement: a
- 516 mesocosm-scale approach". SG and UR acknowledge funding from the German Federal Ministry of Education
- 517 and Research (Grant No 03F0895) Project RETAKE, DAM Mission "Marine carbon sinks in decarbonization
- 518 pathways" (CDRmare).

#### 519 References

520	Eisaman, M., Geilert, S., Renforth, P., Bastianini, L., Campbell, J., Dale, A., Foteinis, S., Grasse, P.,
521	Hawrot, O., Löscher, C., Rau, G. and Rønning, J.: Chapter 3: Assessing the technical aspects of OAE
522	approaches, State of the Planet Discussions, 1-52, https://doi.org/10.5194/sp-2023-1, 2023.
523	Flipkens, G., Blust, R., and Town, R. M.: Deriving Nickel (Ni(II)) and Chromium (Cr(III)) based
524	environmentally safe olivine guidelines for coastal enhanced silicate weathering. Environ. Sci.
525	Technol., 55, 12362-12371, https://doi.org/10.1021/acs.est.1c02974, 2021.
526	Foteinis, S., Campbell, J. S., Renforth, P.: Life cycle assessment of coastal enhanced weathering for carbon
527	dioxide removal from air. Environ. Sci. Technol., 57 (15), 6169-6178.
528	https://doi.org/10.1021/acs.est.2c08633, 2023.
529	Fuhr M., Geilert S., Schmidt M., Liebetrau V., Vogt C., Ledwig B. and Wallmann K.: Kinetics of olivine

- 530weathering in seawater: An experimental study. Front. Clim., 4, 1–20,531https://doi.org/10.3389/fclim.2022.831587, 2022.
- 532
   Geilert S., Frick D. A., Garbe-Schönberg D., Scholz F., Sommer S., Grasse P., Vogt C. and Dale A. W.:

   533
   Coastal El Niño triggers rapid marine silicate alteration on the seafloor. Nat. Commun., 14, 1676,

   534
   https://www.nature.com/articles/s41467-023-37186-5, 2023.


Gelöscht: to

537 538	Scheffran J.: Enhanced chemical weathering as a geoengineering strategy to reduce atmospheric carbon dioxide, supply nutrients, and mitigate ocean acidification. Rev. Geophys. 51, 113–149,
539	https://agupubs.onlinelibrary.wiley.com/doi/full/10.1002/rog.20004, 2013.
540	Hartmann, J., Suitner, N., Lim C., Schneider J., Marín-Samper L., Arístegui J., Renforth P., Taucher J., and
541	Riebesell U.: Stability of alkalinity in Ocean Alkalinity Enhancement (OAE) approaches –
542	consequences for durability of CO <sub>2</sub> storage. Biogeosciences, 20, 781–802, https://doi.org/10.5194/bg-
543	20-781-2023, 2023.
544	Havenhand, J., Dupont, S. and Quinn, G.:Designing ocean acidification experiments to maximise
545	inference. In: Riebesell, U. et al. Guide for best practices for ocean acidification research and data
546	processing. Luxembourg: Publications Office of the European Union, 258 pp.,
547	https://data.europa.eu/doi/10.2777/66906, 2010.
548	Köhler, P., Hartmann, J. and Wolf-Gladrow, D. A.: Geoengineering potential of artificially enhanced
549	silicate weathering of olivine. Proc. Natl. Acad. Sci. USA, 107(47), 20228–20233,
550	https://doi.org/10.1073/pnas.1000545107, 2010.
551	Kreyling, J., Schweiger, A. H., Bahn, M., Ineson, P., Migliavacca, M., Morel-Journel, T., Christiansen, J.
552	R., Schtickzelle, N. and Larsen, K. S.: To replicate, or not to replicate – that is the question: How to
553	tackle nonlinear responses in ecological experiments. Ecol. Lett., 21, 1629–1638,
554	https://doi.org/10.1111/ele.13134, 2018.
555	Moras, C. A., Bach L. T., Cyronak T., Joannes-Boyau R. and Schulz K. G. Ocean alkalinity enhancement -
556	avoiding runaway CaCO <sub>3</sub> precipitation during quick and hydrated lime dissolution. Biogeosciences
557	19, 3537–3557, https://doi.org/10.5194/bg-19-3537-2022, 2022.
558	Pansch, A., Winde, V., Asmus, R. and Asmus, H.: Tidal benthic mesocosms simulating future climate
559	change scenarios in the field of marine ecology. Limnol. Oceanogr.: Methods, 14, 257-267,
560	https://doi.org/10.1002/lom3.10086, 2016.
561	Rahman, S., Aller, R. C. and Cochran J. K.: The missing silica sink: Revisiting the marine sedimentary Si
562	cycle using cosmogenic 32Si. Glob. Biogeochem. Cycles, 31, 1559-1578,
563	https://doi.org/10.1002/2017GB005746, 2017.
564	Renforth, P., and Henderson, G.: Assessing ocean alkalinity for carbon sequestration. Rev. Geophys., 55,
565	636-674, https://agupubs.onlinelibrary.wiley.com/doi/full/10.1002/2016RG000533, 2017.
566	Riebesell, U., Fabry, V.J., Hansson, L., Gattuso, JP. (2010) Guide for best practices for ocean
567	acidification research and data processing. Luxembourg: Publications Office of the European Union,
568	258 pp., https://data.europa.eu/doi/10.2777/66906, 2010.
569	Riebesell, U., Schulz, K.G., Bellerby, R.G.J., Botros, M., Fritsche, P., Meyerhöfer, M., Neill, C., Nondal,
570	G., Oschlies, A., Wohlers, J. and Zöllner, E.: Enhanced biological carbon consumption in a high CO2
571	ocean. Nature 450, 545-549, http://dx.doi.org/10.1038/nature06267, 2007.
572	SCOR Working Group 85: Manual on marine experimental ecosystems, 2nd report. 178 pp. Paris:
573	UNESCO technical papers in marine science, 1991.
574	Schulz, K. G., Bach, L. T. and Dickson A. G.: Carbonate system considerations for ocean alkalinity
575	enhancement. State of the Planet Discussions, 2023.
576	Stewart, R.I.A., Dossena, M., Bohan, D.A., Jeppesen, E., Kordas, R.L., Ledger, M.E., Meerhoff, M., Moss,
577	B., Mulder, C., Shurin, J.B., Suttle, B., Thompson, R., Trimmer, M. and Woodward G.: Mesocosm
578	experiments as a tool for ecological climate-change research. In: Woodward, G. and O'Gorman, E.J.
579	editors: Adv. Ecolog. Res., 48, Amsterdam, The Netherlands: Academic Press, 71-181,
580	https://doi.org/10.1016/B978-0-12-417199-2.00002-1, 2013.
581	Strefler, J., Amann, T., Bauer, N., Kriegler, E. and Hartmann, J.: Potential and costs of carbon dioxide
582	removal by enhanced weathering of rocks. Environ. Res. Lett. 13, 3, <u>https://doi.org/10.1088/1748-</u>
583	<u>9326/aaa9c4</u> , 2018. Subbas A.V. Marri L. Barralda S. Elaha A. Marrii E.W. Daarra D.L. and Caal B.D. Miarakial
584	Subhas, A.V., Marx, L., Reynolds, S., Flohr, A., Mawji, E.W., Brown, P.J. and Cael, B.B.: Microbial
585 586	ecosystem responses to alkalinity enhancement in the North Atlantic Subtropical Gyre. Front. Clim.
586	4, 784997. https://doi/10.3389/fclim.2022.784997, 2022.

Hartmann J., West A. J., Renforth P., Köhler P., De La Rocha C. L., Wolf-Gladrow D. A., Dürr H. H. and

536

587	Taucher, J., Bach, L.T., Boxhammer, T., Nauendorf, A., The Gran Canaria KOSMOS Consortium,
588	Achterberg, E.P., Algueró-Muñiz, M., Arístegui, J., Czerny, J., Esposito, M., Guan, W., Haunost, M.,
589	Horn, H.G., Ludwig, A., Meyer, J., Spisla, C., Sswat, M., Stange, P. and Riebesell U.: Influence of
590	ocean acidification and deep water upwelling on oligotrophic plankton communities in the
591	Subtropical North Atlantic: Insights from an in situ mesocosm study. Front. Mar. Sci. 4, 85,
592	https://doi.org/10.3389/fmars.2017.00085, 2017.
593	Torres M. E., Hong WL., Solomon E. A., Milliken K., Kim JH., Sample J. C., Teichert B. M. A. and
594	Wallmann K .: Silicate weathering in anoxic marine sediment as a requirement for authigenic
595	carbonate burial. Earth-Science Rev., 200, 102960, https://doi.org/10.1016/j.earscirev.2019.102960,
596	2020.



597 598

600

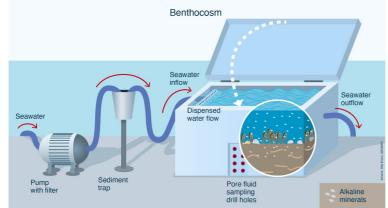
601 Figure 1. Pelagic mesocosm facilities currently used in OAE research. top left: Land-based mesocosms (1 m3) 602 at the University of Vigo, Spain. top right: In situ on-shore mesocosms (10 m3) operated by GEOMAR, here

603 employed on Gran Canaria, Spain. bottom left: Kiel Off-Shore Mesocosms for Ocean Simulations (KOSMOS),

604 here employed in the Raunefjord, Norway. bottom right: Sketch of a KOSMOS mesocosm unit (55 m3).

605 Photo/graphic sources: ul: Daniela Basso, University of Milano-Bicocca, ur: Ulf Riebesell, GEOMAR, bl: Uli 606 Kunz, br: Rita Erven, GEOMAR.





- 609 Figure 2. top: Benthic mesocosm units currently (2022-2023) installed at the Kiel Fjord, Germany. bottom:
- 610 Sketch of the experimental set-up for the benthic mesocosms shown in top picture. Photo/graphic source: top:
- 611 Sonja Geilert; bottom: Rita Erven, GEOMAR.





Figure 3: In the benthic mesocosms at the University of Antwerp the dissolution kinetics of silicate minerals and the impacts on the benthic fauna in coastal environments are monitored since 2019. The system comprises 20 units with two stacked tanks, the upper tank is housing the benthic ecosystem, and the lower tank is functioning as a water reservoir. Natural sediment of 40 sediment height with a mean grain size of 123  $\mu m$  (3.0 phi) was collected from an intertidal sand flat in the Oosterschelde (Netherlands) and mixed with olivine sand of similar grain size. Water from the Easter Scheldt Estuary (salinity 32-35) is used to conduct flux-sessions of 5 weeks (weekly sampling). At the end of each session, the total volume of water in each unit (~500 L) is renewed (Drawing: A. Hylén, Photo: M. Kreuzburg https://www.coastal-carbon.eu/, Geobiology, University of Antwerp).



632


Figure 4: Upper left: Distributor control system enabling parallel filling of all mesocosms. Upper right: Peristaltic
pump ensuring smooth flow of source water during filling of the mesocosms, keeping damage to fragile organisms

at a minimum. Lower left: Sediment traps forming the bottom of in situ mesocosm enclosures. Lower right:

636 Programmable water sampler, enabling dept-integrated water samples over the entire mesocosm depth (or parts

637 thereof). (Photo sources: *ul, ur*: Ulf Riebesell, *ll*: Michael Sswat, *lr*: Solvin Zankl)





during alkalinity injection at constant speed a uniform alkalinity enhancement can be achieved. Right: Milky water



Figure 6. *left:* Pore fluid sampling using rhizons. *right:* benthic incubation chamber to assess alkalinityenhancement with respect to mineral dissolution in benthic mesocosm experiments. Photo sources: left Sonja

657 Geilert, right Michael Fuhr, GEOMAR.